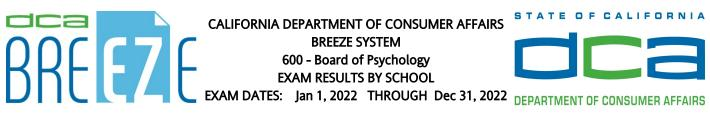


LICENSE TYPE: PSY

EXAM: CPLEE

SCHOOL		APPLICANTS							FIRST TIME	۲	
SCHOOL NAME	CODE	TAKING EXAM	PASSED	PASSED PERCENT	FAILED	FAILED PERCENT	TAKING EXAM	PASSED	PASSED PERCENT	FAILED	FAILED PERCENT
ADELPHI UNIVERSITY	ADELU	1	1	100%	0	0%	1	1	100%	0	0%
ADLER SCHOOL OF PROFESSIONAL PSYCHOLOGY	ASPP	1	1	100%	0	0%	0	0		0	
ADLER UNIVERSITY	ADLERU	7	7	100%	0	0%	6	4	67%	2	33%
ALLIANT INTERNATIONAL UNIVERSITY ALHAMBRA	AIUA	19	17	89%	2	11%	18	16	89%	2	11%
Alliant International University, Irvine	AIUIR	1	1	100%	0	0%	1	0	0%	1	100%
ALLIANT UNIVERSITY, FRESNO	AUF	14	14	100%	0	0%	9	7	78%	2	22%
ALLIANT UNIVERSITY, LOS ANGELES	AUL	33	33	100%	0	0%	30	25	83%	5	17%
Alliant University, Sacramento	ASAC	17	16	94%	1	6%	16	12	75%	4	25%
ALLIANT UNIVERSITY, SAN DIEGO	AUSD	46	44	96%	2	4%	42	30	71%	12	29%
ALLIANT UNIVERSITY, SAN FRANCISCO	AUS	40	36	90%	4	10%	38	30	79%	8	21%
AMERICAN SCHOOL OF PROFESSIONAL PSYCHOLOGY	ASOPP	1	0	0%	1	100%	0	0		0	
ANTIOCH UNIVERSITY, SAN FRANCISCO	AUSF	1	1	100%	0	0%	0	0		0	
ANTIOCH UNIVERSITY, SANTA BARBARA	AUSB	6	6	100%	0	0%	4	4	100%	0	0%
ARGOSY UNIVERSITY	ARGOS	16	14	88%	2	12%	14	8	57%	6	43%
ARGOSY UNIVERSITY, SAN FRANCISCO BAY AREA	AUSFBA	4	3	75%	1	25%	4	2	50%	2	50%
ARIZONA STATE UNIVERSITY	ASU	6	6	100%	0	0%	6	5	83%	1	17%
AZUSA PACIFIC UNIVERSITY, AZUSA	APUA	17	15	88%	2	12%	13	10	77%	3	23%



SCHOOL				APPLICANT	5				FIRST TIME	र	
SCHOOL NAME	CODE	TAKING EXAM	PASSED	PASSED PERCENT	FAILED	FAILED PERCENT	TAKING EXAM	PASSED	PASSED PERCENT	FAILED	FAILED PERCENT
BAYLOR UNIVERSITY	BAYL	1	1	100%	0	0%	1	1	100%	0	0%
BIOLA UNIVERSITY, LA MIRADA	BIOLA	12	11	92%	1	8%	12	10	83%	2	17%
BOSTON COLLEGE	BOSTC	1	1	100%	0	0%	1	1	100%	0	0%
BOWLING GREEN STATE UNIVERSITY OHIO	BOWL	1	1	100%	0	0%	1	1	100%	0	0%
CALIFORNIA GRADUATE INSTITUTE, WEST LOS ANGELES	CGI	2	2	100%	0	0%	1	1	100%	0	0%
CALIFORNIA INSTITUTE FOR HUMAN SCIENCE	CIFHS	1	1	100%	0	0%	1	1	100%	0	0%
CALIFORNIA INSTITUTE OF INTEGRAL STUDIES, SAN FRANCISCO	CIIS	12	10	83%	2	17%	9	7	78%	2	22%
CALIFORNIA LUTHERAN UNIVERSITY, THOUSAND OAKS	CLUTO	12	10	83%	2	17%	10	8	80%	2	20%
CALIFORNIA SCHOOL OF PROFESSIONAL PSYCHOLOGY, BERKELEY	CSPPB	2	2	100%	0	0%	1	1	100%	0	0%
CALIFORNIA SCHOOL OF PROFESSIONAL PSYCHOLOGY, FRESNO	CSPPF	1	1	100%	0	0%	1	1	100%	0	0%
CALIFORNIA SCHOOL OF PROFESSIONAL PSYCHOLOGY, LOS ANGELES	CSPPL	3	3	100%	0	0%	3	3	100%	0	0%
CALIFORNIA SCHOOL OF PROFESSIONAL PSYCHOLOGY, SAN DIEGO	CSPPS	2	2	100%	0	0%	2	2	100%	0	0%
CALIFORNIA SCHOOL OF PROFESSIONAL PSYCHOLOGY, SAN FRANCISCO	CSPSF	1	1	100%	0	0%	1	1	100%	0	0%
CALIFORNIA SOUTHERN UNIVERSITY	CSU	17	17	100%	0	0%	15	12	80%	3	20%
CAPELLA UNIVERSITY, MINNEAPOLIS	CAPLA	3	3	100%	0	0%	3	2	67%	1	33%
CARLOS ALBIZU	CAU	2	2	100%	0	0%	1	1	100%	0	0%



SCHOOL				APPLICANT	5						
SCHOOL NAME	CODE	TAKING EXAM	PASSED	PASSED PERCENT	FAILED	FAILED PERCENT	TAKING EXAM	PASSED	PASSED PERCENT	FAILED	FAILED PERCENT
UNIVERSITY											
CARLOW UNIVERSITY	CRLOWU	1	1	100%	0	0%	0	0		0	
CASE WESTERN RESERVE UNIVERSITY	CWRU	1	1	100%	0	0%	1	1	100%	0	0%
CHICAGO SCHOOL OF PROFESSIONAL PSYCHOLOGY	CSPPC	40	37	92%	3	8%	35	25	71%	10	29%
CITY UNIVERSITY OF NEW YORK	CUNY	7	7	100%	0	0%	5	5	100%	0	0%
CLARK UNIVERSITY	CLARK	2	2	100%	0	0%	2	2	100%	0	0%
COLORADO STATE UNIVERSITY	COLSU	2	2	100%	0	0%	2	2	100%	0	0%
COLUMBIA UNIVERSITY, NEW YORK	COUNY	1	1	100%	0	0%	1	1	100%	0	0%
CORNELL UNIVERSITY	CORNL	2	2	100%	0	0%	2	1	50%	1	50%
DUKE UNIVERSITY	DUKE	1	1	100%	0	0%	1	1	100%	0	0%
DUQUESNE UNIVERSITY	DUQUE	1	1	100%	0	0%	1	1	100%	0	0%
Eastern Michigan University	EMICH	2	2	100%	0	0%	2	2	100%	0	0%
Fielding Graduate University	FIGU	5	3	60%	2	40%	5	2	40%	3	60%
FIELDING INSTITUTE, SANTA BARBARA	FIELD	2	2	100%	0	0%	2	2	100%	0	0%
FLORIDA INSTITUTE OF TECHNOLOGY	FIOT	2	1	50%	1	50%	2	0	0%	2	100%
FLORIDA STATE UNIVERSITY	FSU	2	2	100%	0	0%	2	2	100%	0	0%
FORDHAM UNIVERSITY, NEW YORK	FORD	2	2	100%	0	0%	2	2	100%	0	0%
FULLER THEOLOGICAL SEMINARY, PASADENA	FULLE	20	20	100%	0	0%	20	18	90%	2	10%
GALLAUDET UNIVERSITY	GALLA	1	1	100%	0	0%	1	1	100%	0	0%
GEORGE FOX UNIVERSITY	GFU	1	1	100%	0	0%	1	1	100%	0	0%
GEORGE MASON UNIVERSITY IN FAIRFAX, VIRGINIA	GMU	2	2	100%	0	0%	2	2	100%	0	0%
GEORGE WASHINGTON UNIVERSITY	GWU	5	5	100%	0	0%	4	4	100%	0	0%



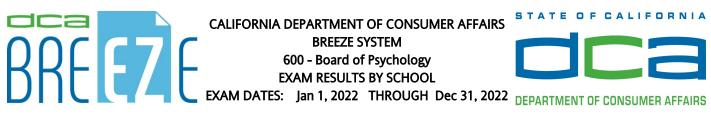
SCHOOL		APPLICANTS FIRST TIMER									
SCHOOL NAME	CODE	TAKING EXAM	PASSED	PASSED PERCENT	FAILED	FAILED PERCENT	TAKING EXAM	PASSED	PASSED PERCENT	FAILED	FAILED PERCENT
GEORGIA STATE UNIVERSITY	GSU	2	2	100%	0	0%	2	1	50%	1	50%
HARVARD UNIVERSITY	HARV	2	1	50%	1	50%	2	1	50%	1	50%
Hawaii School of Professional Psychology at Argosy University	HSPPAU	1	1	100%	0	0%	1	1	100%	0	0%
HOFSTRA UNIVERSITY, HEMPSTEAD, N.Y.	HOFST	1	0	0%	1	100%	1	0	0%	1	100%
HOWARD UNIVERSITY, WASHINGTON, D.C.	HOWAR	2	2	100%	0	0%	1	1	100%	0	0%
Idaho State University	IDSU	2	2	100%	0	0%	2	2	100%	0	0%
ILLINOIS SCHOOL OF PROFESSIONAL PSYCHOLOGY	ISPP	2	1	50%	1	50%	1	0	0%	1	100%
ILLIOIS INSTITUTE OF TECHNOLOGY	IIOT	1	1	100%	0	0%	1	1	100%	0	0%
IMMACULATA UNIVERSITY	IMMU	2	2	100%	0	0%	2	1	50%	1	50%
INDIANA UNIVERSITY	IUSB	1	1	100%	0	0%	1	1	100%	0	0%
INDIANA UNIVERSITY OF PENNSYLVANIA	IUPEN	1	1	100%	0	0%	1	1	100%	0	0%
INDIANA UNIVERSITY, BLOOMINGTON	IUBL	2	2	100%	0	0%	2	2	100%	0	0%
JAMES MADISON UNIVERSITY	JMU	2	2	100%	0	0%	2	2	100%	0	0%
JOHN F. KENNEDY UNIVERSITY, ORINDA	JFKU	11	11	100%	0	0%	8	4	50%	4	50%
KENT STATE UNIVERSITY	KENT	1	1	100%	0	0%	1	0	0%	1	100%
LA SALLE UNIVERSITY	LASAL	1	1	100%	0	0%	0	0		0	
LEHIGH UNIVERSITY	LHU	1	1	100%	0	0%	1	1	100%	0	0%
LOMA LINDA UNIVERSITY	LLULL	12	11	92%	1	8%	10	8	80%	2	20%
LOMA LINDA UNIVERSITY, ORINDA	LLUO	1	0	0%	1	100%	1	0	0%	1	100%
LONG ISLAND UNIVERSITY	LONG	1	1	100%	0	0%	1	1	100%	0	0%
LOUISIANA STATE UNIVERSITY & A&M	LSU	3	2	67%	1	33%	2	1	50%	1	50%



SCHOOL		APPLICANTS						FIRST TIMER					
SCHOOL NAME	CODE	TAKING EXAM	PASSED	PASSED PERCENT	FAILED	FAILED PERCENT	TAKING EXAM	PASSED	PASSED PERCENT	FAILED	FAILED PERCENT		
COLLEGE, BATON ROUGE													
LOYOLA UNIVERSITY OF CHICAGO	LUCHI	1	1	100%	0	0%	1	1	100%	0	0%		
MARQUETTE UNIVERSITY	MARQUNIV	2	2	100%	0	0%	2	1	50%	1	50%		
MARYWOOD UNIVERISTY	MWUNIV	1	1	100%	0	0%	1	1	100%	0	0%		
MASSACHUSETTS SCHOOL OF PROFESSIONAL PSYCHOLOGY	MSPP	1	1	100%	0	0%	1	1	100%	0	0%		
MCGILL UNIVERSITY, QUEBEC	MCGIL	2	2	100%	0	0%	2	1	50%	1	50%		
MERIDIAN UNIVERSITY	MU	2	2	100%	0	0%	2	1	50%	1	50%		
MICHIGAN STATE UNIVERSITY	MICHS	2	2	100%	0	0%	1	1	100%	0	0%		
MIDWESTERN UNIVERSITY	MWESU	1	1	100%	0	0%	1	1	100%	0	0%		
NATIONAL UNIVERSITY	NATU	1	1	100%	0	0%	1	1	100%	0	0%		
NEW SCHOOL FOR SOCIAL RESEARCH	NSFSR	1	1	100%	0	0%	1	1	100%	0	0%		
NEW SCHOOL FOR SOCIAL RESEARCH	NSSR	1	0	0%	1	100%	0	0		0			
NORTHCENTRAL UNIVERSITY	NCUN	1	1	100%	0	0%	1	0	0%	1	100%		
NORTHERN ILLINOIS UNIVERSITY	NIU	1	1	100%	0	0%	1	1	100%	0	0%		
NORTHWESTERN UNIVERSITY	NWU	1	1	100%	0	0%	1	1	100%	0	0%		
NOVA SOUTHEASTERN UNIVERSITY	NOVA	4	4	100%	0	0%	4	4	100%	0	0%		
OKLAHOMA STATE UNIVERSITY	OSU	1	0	0%	1	100%	1	0	0%	1	100%		
OUT-OF-COUNTRY	400	5	4	80%	1	20%	4	3	75%	1	25%		
Out-of-State	300	2	1	50%	1	50%	2	1	50%	1	50%		
PACE UNIVERSITY	PACE	1	1	100%	0	0%	1	1	100%	0	0%		
PACIFIC GRADUATE SCHOOL OF PSYCHOLOGY, PALO ALTO	PGRDS	3	3	100%	0	0%	3	2	67%	1	33%		



SCHOOL				APPLICANT	5				FIRST TIMER					
SCHOOL NAME	CODE	TAKING EXAM	PASSED	PASSED PERCENT	FAILED	FAILED PERCENT	TAKING EXAM	PASSED	PASSED PERCENT	FAILED	FAILED PERCENT			
PACIFIC UNIVERSITY FOREST GROVE OREGON	PUFGO	2	2	100%	0	0%	2	2	100%	0	0%			
PACIFICA GRADUATE INSTITUTE, CARPINTERIA	PGI	13	11	85%	2	15%	13	10	77%	3	23%			
PALO ALTO UNIVERSITY	PAU	56	53	95%	3	5%	54	45	83%	9	17%			
PENNSYLVANIA STATE UNIVERSITY	PSU	4	4	100%	0	0%	3	3	100%	0	0%			
PEPPERDINE UNIVERSITY - CULVER CITY	PUCC	10	9	90%	1	10%	10	8	80%	2	20%			
PEPPERDINE UNIVERSITY - MALIBU	PUM	4	3	75%	1	25%	4	2	50%	2	50%			
Ponce School of Medicine Puerto Rico	PSMP	1	0	0%	1	100%	1	0	0%	1	100%			
PURDUE UNIVERSITY, WEST LAFAYETTE	PUWL	3	2	67%	1	33%	3	2	67%	1	33%			
ROOSEVELT UNIVERSITY, CHICAGO	ROOU	1	1	100%	0	0%	1	1	100%	0	0%			
ROSALIND FRANKLIN UNIVERSITY OF MEDICINE AND SCIENCE	RFUM	2	2	100%	0	0%	2	2	100%	0	0%			
ROSEMEAD SCHOOL OF PSYCHOLOGY, LA MIRADA	ROSEM	4	3	75%	1	25%	4	3	75%	1	25%			
RUTGERS	RUTGS	5	3	60%	2	40%	5	3	60%	2	40%			
RYOKAN COLLEGE, LOS ANGELES	RYOKA	6	6	100%	0	0%	6	4	67%	2	33%			
SAN DIEGO STATE UNIVERSITY	SANDI	1	1	100%	0	0%	1	0	0%	1	100%			
SAN DIEGO UNIVERSITY FOR INTEGRATED STUDIES	SDUIS	3	3	100%	0	0%	3	2	67%	1	33%			
SAYBROOK GRADUATE SCHOOL, SAN FRANCISCO	SAYSF	4	3	75%	1	25%	3	1	33%	2	67%			
SAYBROOK UNIVERSITY	SAYU	1	1	100%	0	0%	1	1	100%	0	0%			
SCHOOL DOES NOT EXIST	999999	1	0	0%	1	100%	0	0		0				
SEATTLE PACIFIC UNIVERSITY	SPU	1	1	100%	0	0%	1	1	100%	0	0%			
Sofia University	SOU	1	1	100%	0	0%	1	1	100%	0	0%			






SCHOOL		APPLICANTS					FIRST TIMER						
SCHOOL NAME	CODE	TAKING EXAM	PASSED	PASSED PERCENT	FAILED	FAILED PERCENT	TAKING EXAM	PASSED	PASSED PERCENT	FAILED	FAILED PERCENT		
SOUTHERN ILLINOIS UNIVERSITY	SOUIL	2	2	100%	0	0%	2	2	100%	0	0%		
Southern Methodist University	SMUNI	1	1	100%	0	0%	1	1	100%	0	0%		
SOUTHWESTERN MEDICAL CENTER, UNIVERSITY OF TEXAS	SOMCT	1	1	100%	0	0%	1	1	100%	0	0%		
SPALDING UNIVERSITY	SPAU	2	2	100%	0	0%	2	2	100%	0	0%		
SPRINGFIELD COLLEGE, MA	SCMA	2	1	50%	1	50%	2	1	50%	1	50%		
ST. JOHNS UNIVERSITY, QUEENS, N.Y.	SJU	2	2	100%	0	0%	1	1	100%	0	0%		
ST. LOUIS UNIVERSITY	SLU	2	2	100%	0	0%	2	1	50%	1	50%		
STATE UNIVERSITY OF NEW YORK AT ALBANY	SUNYA	2	2	100%	0	0%	2	2	100%	0	0%		
STATE UNIVERSITY OF NEW YORK AT BUFFALO	SUNYO	1	1	100%	0	0%	1	1	100%	0	0%		
STATE UNIVERSITY OF NEW YORK AT STONY BROOK	SUNYS	1	1	100%	0	0%	1	1	100%	0	0%		
Suffolk University	SUBM	3	3	100%	0	0%	3	3	100%	0	0%		
TEACHERS COLLEGE, COLUMBIA UNIVERSITY	TEACH	1	1	100%	0	0%	1	1	100%	0	0%		
TEMPLE UNIVERSITY	TEMPL	1	1	100%	0	0%	1	1	100%	0	0%		
TEXAS A & M	TEXAM	2	2	100%	0	0%	2	2	100%	0	0%		
UNIFORMED SERVICES UNIVERSITY OF THE HEALTH SCIENCES	USUH	1	0	0%	1	100%	1	0	0%	1	100%		
UNIVERSITY AT ALBANY	UAA	1	1	100%	0	0%	1	1	100%	0	0%		
UNIVERSITY NEVADA-RENO	UNEVR	1	1	100%	0	0%	1	1	100%	0	0%		
UNIVERSITY OF AKRON, OHIO	UAO	1	1	100%	0	0%	0	0		0			
UNIVERSITY OF ALABAMA	UAT	2	2	100%	0	0%	2	2	100%	0	0%		
UNIVERSITY OF ARIZONA, TUCSON	UARIZ	3	3	100%	0	0%	3	2	67%	1	33%		
UNIVERSITY OF CALIFORNIA, BERKELEY	UCBER	7	7	100%	0	0%	7	5	71%	2	29%		



SCHOOL		APPLICANTS					FIRST TIMER					
SCHOOL NAME	CODE	TAKING EXAM	PASSED	PASSED PERCENT	FAILED	FAILED PERCENT	TAKING EXAM	PASSED	PASSED PERCENT	FAILED	FAILED PERCENT	
UNIVERSITY OF CALIFORNIA, LOS ANGELES	UCLA	13	13	100%	0	0%	12	11	92%	1	8%	
UNIVERSITY OF CALIFORNIA, RIVERSIDE	UCRIV	2	1	50%	1	50%	1	1	100%	0	0%	
UNIVERSITY OF CALIFORNIA, SAN DIEGO	UCSD	5	5	100%	0	0%	5	5	100%	0	0%	
UNIVERSITY OF CALIFORNIA, SANTA BARBARA	UCSB	8	8	100%	0	0%	8	8	100%	0	0%	
UNIVERSITY OF CALIFORNIA, SANTA CRUZ	UCSC	1	0	0%	1	100%	1	0	0%	1	100%	
UNIVERSITY OF CHICAGO	UC	1	1	100%	0	0%	1	1	100%	0	0%	
UNIVERSITY OF CINCINNATI	UCIN	1	1	100%	0	0%	1	1	100%	0	0%	
UNIVERSITY OF COLORADO	UCOLO	3	3	100%	0	0%	3	2	67%	1	33%	
UNIVERSITY OF CONNECTICUT	UCONN	2	2	100%	0	0%	2	1	50%	1	50%	
UNIVERSITY OF DELAWARE	UDELA	1	1	100%	0	0%	0	0		0		
UNIVERSITY OF DENVER	UDENV	6	5	83%	1	17%	5	4	80%	1	20%	
University of Florida	UNOF	3	3	100%	0	0%	3	3	100%	0	0%	
UNIVERSITY OF HARTFORD	UHART	2	1	50%	1	50%	2	1	50%	1	50%	
UNIVERSITY OF HOUSTON	UHOUS	5	3	60%	2	40%	5	2	40%	3	60%	
UNIVERSITY OF ILLINOIS, CHICAGO	ULC	1	1	100%	0	0%	1	1	100%	0	0%	
UNIVERSITY OF ILLINOIS, URBANA-CHAMPAIGN	UIUC	1	1	100%	0	0%	1	1	100%	0	0%	
UNIVERSITY OF INDIANAPOLIS, INDIANA	UOFI	1	1	100%	0	0%	1	1	100%	0	0%	
UNIVERSITY OF INDIANAPOLIS, INDIANA - UOFI	383	1	1	100%	0	0%	1	1	100%	0	0%	
UNIVERSITY OF IOWA	UIOWA	4	3	75%	1	25%	3	2	67%	1	33%	
UNIVERSITY OF KANSAS	UKANS	3	3	100%	0	0%	3	3	100%	0	0%	
UNIVERSITY OF KENTUCKY	UKENT	2	2	100%	0	0%	2	2	100%	0	0%	
UNIVERSITY OF LA VERNE, LA VERNE	ULA	11	11	100%	0	0%	11	11	100%	0	0%	





SCHOOL		APPLICANTS					FIRST TIMER					
SCHOOL NAME	CODE	TAKING EXAM	PASSED	PASSED PERCENT	FAILED	FAILED PERCENT	TAKING EXAM	PASSED	PASSED PERCENT	FAILED	FAILED PERCENT	
UNIVERSITY OF LOUISVILLE	UOL	1	1	100%	0	0%	1	1	100%	0	0%	
UNIVERSITY OF MARYLAND, BALTIMORE MD	UOMB	1	1	100%	0	0%	1	1	100%	0	0%	
UNIVERSITY OF MASSACHUSETTS, BOSTON	UMBOS	4	4	100%	0	0%	4	4	100%	0	0%	
UNIVERSITY OF MEMPHIS, TN	UOMT	3	3	100%	0	0%	3	2	67%	1	33%	
UNIVERSITY OF MIAMI	UMIAM	1	0	0%	1	100%	1	0	0%	1	100%	
UNIVERSITY OF MICHIGAN	UMICH	1	1	100%	0	0%	1	1	100%	0	0%	
UNIVERSITY OF MINNESOTA - MINNEAPOLIS	UNINM	1	1	100%	0	0%	1	1	100%	0	0%	
UNIVERSITY OF MINNESOTA - MINNEAPOLIS	UMINM	1	1	100%	0	0%	1	1	100%	0	0%	
UNIVERSITY OF MISSOURI, COLUMBIA	UMISC	2	2	100%	0	0%	2	2	100%	0	0%	
UNIVERSITY OF MONTANA, MISSOULA	UNIM	2	2	100%	0	0%	2	2	100%	0	0%	
UNIVERSITY OF NEVADA - LAS VEGAS	UNLV	3	3	100%	0	0%	3	3	100%	0	0%	
UNIVERSITY OF NEW MEXICO	UNM	2	2	100%	0	0%	1	1	100%	0	0%	
UNIVERSITY OF NORTH CAROLINA, CHAPEL HILL	UNCCH	2	1	50%	1	50%	2	1	50%	1	50%	
UNIVERSITY OF NORTH DAKOTA, GRAND FORKS	UNDGR	2	2	100%	0	0%	2	0	0%	2	100%	
UNIVERSITY OF NORTHERN COLORADO	UNC	1	0	0%	1	100%	0	0		0		
UNIVERSITY OF NOTRE DAME	UNIVOFND	1	1	100%	0	0%	1	0	0%	1	100%	
University of Oregon	UOO	1	1	100%	0	0%	1	1	100%	0	0%	
UNIVERSITY OF PENNSYLVANIA, PHILADELPHIA	UPENN	1	1	100%	0	0%	1	1	100%	0	0%	
UNIVERSITY OF PITTSBURGH	UPITT	1	1	100%	0	0%	1	1	100%	0	0%	



SCHOOL			APPLICANT		FIRST TIMER						
SCHOOL NAME	CODE	TAKING EXAM	PASSED	PASSED PERCENT	FAILED	FAILED PERCENT	TAKING EXAM	PASSED	PASSED PERCENT	FAILED	FAILED PERCENT
UNIVERSITY OF RHODE ISLAND, KINGSTON	URI	2	2	100%	0	0%	2	2	100%	0	0%
UNIVERSITY OF SAN FRANCISCO, SAN FRANCISCO	USF	8	8	100%	0	0%	8	4	50%	4	50%
UNIVERSITY OF SOUTH CAROLINA, COLUMBIA	USCCL	1	1	100%	0	0%	1	1	100%	0	0%
University of South Dakota	USOD	1	1	100%	0	0%	1	1	100%	0	0%
UNIVERSITY OF SOUTHERN CALIFORNIA, LOS ANGELES	USC	8	7	88%	1	12%	7	6	86%	1	14%
UNIVERSITY OF SOUTHERN MISSISSIPPI	UOSM	1	1	100%	0	0%	1	1	100%	0	0%
UNIVERSITY OF TEXAS SOUTHWESTERN MEDICAL CENTER	UOTSMC	1	0	0%	1	100%	1	0	0%	1	100%
UNIVERSITY OF TEXAS, AUSTIN	UTXA	1	1	100%	0	0%	1	0	0%	1	100%
UNIVERSITY OF TULSA	UOFTU	3	3	100%	0	0%	3	3	100%	0	0%
UNIVERSITY OF UTAH	UUTAH	1	1	100%	0	0%	1	1	100%	0	0%
UNIVERSITY OF VERMONT	UVERM	1	1	100%	0	0%	1	0	0%	1	100%
UNIVERSITY OF VIRGINIA	UVIRG	2	2	100%	0	0%	2	2	100%	0	0%
UNIVERSITY OF WASHINGTON	UWASH	4	4	100%	0	0%	4	3	75%	1	25%
UNIVERSITY OF WISCONSIN - MADISON	UWMAD	2	2	100%	0	0%	2	1	50%	1	50%
UNIVERSITY OF WISCONSIN, MILWAUKEE	UWMIL	1	0	0%	1	100%	1	0	0%	1	100%
UNIVERSITY OF WYOMING, LARAMIE	UOW	2	2	100%	0	0%	2	2	100%	0	0%
VANDERBILT UNIVERSITY	VAND	1	1	100%	0	0%	1	1	100%	0	0%
VIRGINIA CONSORTIUM PROGRAM IN CLINICAL PSYCHOLOGY	VCPCP	1	1	100%	0	0%	1	1	100%	0	0%
VIRIGINA POLYTECHNIC INSTITUTE	VPI	1	1	100%	0	0%	1	0	0%	1	100%
WALDEN UNIVERSITY	WALDU	5	4	80%	1	20%	5	2	40%	3	60%



SCHOOL				APPLICANTS	5				FIRST TIME	R	
SCHOOL NAME	CODE	TAKING EXAM	PASSED	PASSED PERCENT	FAILED	FAILED PERCENT	TAKING EXAM	PASSED	PASSED PERCENT	FAILED	FAILED PERCENT
WASHINGTON STATE UNIVERSITY	WASH	1	1	100%	0	0%	1	1	100%	0	0%
WAYNE STATE UNIVERSITY, MICHIGAN	WAYNE	1	1	100%	0	0%	1	1	100%	0	0%
WESTERN MICHIGAN UNIVERSITY	WMU	2	2	100%	0	0%	1	1	100%	0	0%
WHEATON COLLEGE, ILLINOIS	WHEATON	2	2	100%	0	0%	2	1	50%	1	50%
William James College, MA	WJC	7	6	86%	1	14%	7	6	86%	1	14%
WRIGHT INSTITUTE, BERKELEY	WIBER	40	37	92%	3	8%	37	31	84%	6	16%
WRIGHT STATE UNIVERSITY, DAYTON, OH	WSU	1	1	100%	0	0%	1	1	100%	0	0%
YESHIVA UNIVERSITY - BRONX, NY	YESHI	4	3	75%	1	25%	3	1	33%	2	67%
	CPLEE TO	TAL: 8	66 7	95 929	% 7 [°]	1 8%	787	615	78%	172	22%

EXAM: EPPP

SCHOOL				APPLICANT	S		FIRST TIMER					
SCHOOL NAME	CODE	TAKING EXAM	PASSED	PASSED PERCENT	FAILED	FAILED PERCENT	TAKING EXAM	PASSED	PASSED PERCENT	FAILED	FAILED PERCENT	
ADLER SCHOOL OF PROFESSIONAL PSYCHOLOGY	ASPP	2	1	50%	1	50%	1	1	100%	0	0%	
ADLER UNIVERSITY	ADLERU	6	3	50%	3	50%	6	3	50%	3	50%	
ALLIANT INTERNATIONAL UNIVERSITY ALHAMBRA	AIUA	33	19	58%	14	42%	17	11	65%	6	35%	
Alliant International University, Irvine	AIUIR	8	1	12%	7	88%	2	0	0%	2	100%	
ALLIANT UNIVERSITY, FRESNO	AUF	32	7	22%	25	78%	17	5	29%	12	71%	
ALLIANT UNIVERSITY, LOS ANGELES	AUL	52	29	56%	23	44%	28	16	57%	12	43%	
Alliant University, Sacramento	ASAC	22	14	64%	8	36%	8	2	25%	6	75%	
ALLIANT UNIVERSITY, SAN	AUSD	65	37	57%	28	43%	35	20	57%	15	43%	



SCHOOL				APPLICANTS	5		FIRST TIMER					
SCHOOL NAME	CODE	TAKING EXAM	PASSED	PASSED PERCENT	FAILED	FAILED PERCENT	TAKING EXAM	PASSED	PASSED PERCENT	FAILED	FAILED PERCENT	
DIEGO							ĺ					
ALLIANT UNIVERSITY, SAN FRANCISCO	AUS	69	31	45%	38	55%	41	17	41%	24	59%	
AMERICAN BEHAVIORAL STUDIES INSTITUTE	ABSI	4	0	0%	4	100%	1	0	0%	1	100%	
AMERICAN SCHOOL OF PROFESSIONAL PSYCHOLOGY	ASOPP	6	1	17%	5	83%	1	1	100%	0	0%	
ANTIOCH NEW ENGLAND GRADUATE SCHOOL	ANEGS	1	0	0%	1	100%	1	0	0%	1	100%	
ANTIOCH UNIVERSITY, SANTA BARBARA	AUSB	11	3	27%	8	73%	6	2	33%	4	67%	
ARGOSY UNIVERSITY	ARGOS	30	5	17%	25	83%	12	3	25%	9	75%	
ARGOSY UNIVERSITY, SAN FRANCISCO BAY AREA	AUSFBA	8	2	25%	6	75%	1	0	0%	1	100%	
ARIZONA STATE UNIVERSITY	ASU	4	4	100%	0	0%	4	4	100%	0	0%	
AUBURN UNIVERSITY	AUBURN	2	2	100%	0	0%	2	1	50%	1	50%	
AZUSA PACIFIC UNIVERSITY, AZUSA	APUA	26	14	54%	12	46%	18	10	56%	8	44%	
BAYLOR UNIVERSITY	BAYL	1	1	100%	0	0%	1	1	100%	0	0%	
BIOLA UNIVERSITY, LA MIRADA	BIOLA	16	14	88%	2	12%	11	8	73%	3	27%	
BOSTON COLLEGE	BOSTC	1	1	100%	0	0%	1	1	100%	0	0%	
BOSTON UNIVERSITY	BOSTU	1	0	0%	1	100%	1	0	0%	1	100%	
BOWLING GREEN STATE UNIVERSITY OHIO	BOWL	2	2	100%	0	0%	2	2	100%	0	0%	
CALIFORNIA COAST UNIVERSITY	CCU	1	0	0%	1	100%	0	0		0		
CALIFORNIA GRADUATE INSTITUTE, WEST LOS ANGELES	CGI	4	1	25%	3	75%	1	0	0%	1	100%	
CALIFORNIA INSTITUTE FOR HUMAN SCIENCE	CIFHS	2	0	0%	2	100%	0	0		0		
CALIFORNIA INSTITUTE OF INTEGRAL STUDIES, SAN	CIIS	18	7	39%	11	61%	6	2	33%	4	67%	




SCHOOL				APPLICANTS	5				FIRST TIME	ER		
SCHOOL NAME	CODE	TAKING EXAM	PASSED	PASSED PERCENT	FAILED	FAILED PERCENT	TAKING EXAM	PASSED	PASSED PERCENT	FAILED	FAILED PERCENT	
FRANCISCO												
CALIFORNIA LUTHERAN COLLEGE, THOUSAND OAKS	CLCTO	1	1	100%	0	0%	0	0		0		
CALIFORNIA LUTHERAN UNIVERSITY, THOUSAND OAKS	CLUTO	9	7	78%	2	22%	6	5	83%	1	17%	
CALIFORNIA SCHOOL OF PROFESSIONAL PSYCHOLOGY, BERKELEY	CSPPB	1	0	0%	1	100%	0	0		0		
CALIFORNIA SCHOOL OF PROFESSIONAL PSYCHOLOGY, FRESNO	CSPPF	2	1	50%	1	50%	2	1	50%	1	50%	
CALIFORNIA SCHOOL OF PROFESSIONAL PSYCHOLOGY, LOS ANGELES	CSPPL	6	2	33%	4	67%	3	1	33%	2	67%	
CALIFORNIA SCHOOL OF PROFESSIONAL PSYCHOLOGY, SAN DIEGO	CSPPS	3	2	67%	1	33%	1	1	100%	0	0%	
CALIFORNIA SCHOOL OF PROFESSIONAL PSYCHOLOGY, SAN FRANCISCO	CSPSF	1	1	100%	0	0%	1	1	100%	0	0%	
CALIFORNIA SOUTHERN UNIVERSITY	CSU	49	17	35%	32	65%	27	6	22%	21	78%	
CAPELLA UNIVERSITY, MINNEAPOLIS	CAPLA	6	3	50%	3	50%	3	1	33%	2	67%	
CARLOS ALBIZU UNIVERSITY	CAU	2	1	50%	1	50%	2	1	50%	1	50%	
CASE WESTERN RESERVE UNIVERSITY	CWRU	2	2	100%	0	0%	2	2	100%	0	0%	
CENTRAL MICHIGAN UNIVERSITY	CMICU	1	1	100%	0	0%	1	1	100%	0	0%	
Chaminade University of Honolulu	CUH	1	1	100%	0	0%	1	1	100%	0	0%	
CHATHAM UNIVERSITY	ChatU	1	0	0%	1	100%	1	0	0%	1	100%	
CHICAGO SCHOOL OF PROFESSIONAL	CSPPC	137	30	22%	107	78%	60	13	22%	47	78%	



SCHOOL				APPLICANT	S				FIRST TIME	र	
SCHOOL NAME	CODE	TAKING EXAM	PASSED	PASSED PERCENT	FAILED	FAILED PERCENT	TAKING EXAM	PASSED	PASSED PERCENT	FAILED	FAILED PERCENT
PSYCHOLOGY											
CITY UNIVERSITY OF NEW YORK	CUNY	2	2	100%	0	0%	2	2	100%	0	0%
CLAREMONT GRADUATE SCHOOL, CLAREMONT	CLARE	3	3	100%	0	0%	3	2	67%	1	33%
CLARK UNIVERSITY	CLARK	2	2	100%	0	0%	2	2	100%	0	0%
COLORADO STATE UNIVERSITY	COLSU	2	2	100%	0	0%	2	2	100%	0	0%
CORNELL UNIVERSITY	CORNL	1	1	100%	0	0%	1	1	100%	0	0%
DREXEL UNIVERSITY	DREX	1	1	100%	0	0%	1	1	100%	0	0%
Eastern Michigan University	EMICH	2	2	100%	0	0%	2	2	100%	0	0%
EMORY UNIVERSITY, GEORGIA	EMORY	1	1	100%	0	0%	1	1	100%	0	0%
Fielding Graduate University	FIGU	5	2	40%	3	60%	2	0	0%	2	100%
FIELDING INSTITUTE, SANTA BARBARA	FIELD	4	1	25%	3	75%	1	0	0%	1	100%
FLORIDA STATE UNIVERSITY	FSU	2	2	100%	0	0%	2	2	100%	0	0%
FORDHAM UNIVERSITY, NEW YORK	FORD	3	3	100%	0	0%	3	2	67%	1	33%
FULLER THEOLOGICAL SEMINARY, PASADENA	FULLE	20	18	90%	2	10%	17	14	82%	3	18%
GALLAUDET UNIVERSITY	GALLA	1	1	100%	0	0%	0	0		0	
GEORGE FOX UNIVERSITY	GFU	2	2	100%	0	0%	2	2	100%	0	0%
GEORGE MASON UNIVERSITY IN FAIRFAX, VIRGINIA	GMU	1	1	100%	0	0%	1	1	100%	0	0%
GEORGE WASHINGTON UNIVERSITY	GWU	3	3	100%	0	0%	2	2	100%	0	0%
GEORGIA STATE UNIVERSITY	GSU	1	1	100%	0	0%	1	1	100%	0	0%
GRADUATE CENTER FOR CHILD DEVELOPMENT & PSYCHOTHERAPY	GCCDP	1	0	0%	1	100%	0	0		0	
HARVARD UNIVERSITY	HARV	1	1	100%	0	0%	1	1	100%	0	0%






SCHOOL				APPLICANT	S				FIRST TIME	R			
SCHOOL NAME	CODE	TAKING EXAM	PASSED	PASSED PERCENT	FAILED	FAILED PERCENT	TAKING EXAM	PASSED	PASSED PERCENT	FAILED	FAILED PERCENT		
Hawaii School of Professional Psychology at Argosy University	HSPPAU	1	0	0%	1	100%	0	0		0			
Idaho State University	IDSU	2	2	100%	0	0%	2	2	100%	0	0%		
IMMACULATA UNIVERSITY	IMMU	2	2	100%	0	0%	0	0		0			
INDIANA UNIVERSITY OF PENNSYLVANIA	IUPEN	2	2	100%	0	0%	2	2	100%	0	0%		
INDIANA UNIVERSITY, BLOOMINGTON	IUBL	1	1	100%	0	0%	1	1	100%	0	0%		
JAMES MADISON UNIVERSITY	JMU	1	1	100%	0	0%	1	1	100%	0	0%		
JOHN F. KENNEDY UNIVERSITY, ORINDA	JFKU	15	5	33%	10	67%	2	0	0%	2	100%		
KENT STATE UNIVERSITY	KENT	2	2	100%	0	0%	2	2	100%	0	0%		
LOMA LINDA UNIVERSITY	LLULL	1	0	0%	1	100%	0	0		0			
LOMA LINDA UNIVERSITY, ORINDA	LLUO	1	1	100%	0	0%	1	1	100%	0	0%		
LOUISIANA STATE UNIVERSITY & A&M COLLEGE, BATON ROUGE	LSU	1	1	100%	0	0%	1	1	100%	0	0%		
MARQUETTE UNIVERSITY	MARQUNIV	2	2	100%	0	0%	2	2	100%	0	0%		
MARYWOOD UNIVERISTY	MWUNIV	1	1	100%	0	0%	1	1	100%	0	0%		
MCGILL UNIVERSITY, QUEBEC	MCGIL	2	2	100%	0	0%	1	1	100%	0	0%		
MERIDIAN UNIVERSITY	MU	4	2	50%	2	50%	2	2	100%	0	0%		
MIAMI UNIVERSITY, OHIO	MUOO	1	1	100%	0	0%	1	1	100%	0	0%		
MIDWESTERN UNIVERSITY	MUNI	1	0	0%	1	100%	0	0		0			
NATIONAL LOUIS UNIVERSITY	NLU	1	0	0%	1	100%	1	0	0%	1	100%		
NATIONAL UNIVERSITY	NATU	5	3	60%	2	40%	5	3	60%	2	40%		
NORTHERN ILLINOIS UNIVERSITY	NIU	1	1	100%	0	0%	1	1	100%	0	0%		
NOVA SOUTHEASTERN UNIVERSITY	NOVA	3	3	100%	0	0%	3	3	100%	0	0%		
OHIO STATE UNIVERSITY	OHIOS	1	1	100%	0	0%	1	1	100%	0	0%		




SCHOOL				APPLICANTS	5				FIRST TIMER			
SCHOOL NAME	CODE	TAKING EXAM	PASSED	PASSED PERCENT	FAILED	FAILED PERCENT	TAKING EXAM	PASSED	PASSED PERCENT	FAILED	FAILED PERCENT	
Our Lady of the Lake University	OLLU	1	0	0%	1	100%	0	0		0		
OUT-OF-COUNTRY	400	7	2	29%	5	71%	3	1	33%	2	67%	
Out-of-State	300	1	0	0%	1	100%	1	0	0%	1	100%	
OUT-OF-STATE	OOS	2	2	100%	0	0%	2	2	100%	0	0%	
PACIFIC GRADUATE SCHOOL OF PSYCHOLOGY, PALO ALTO	PGRDS	4	2	50%	2	50%	2	2	100%	0	0%	
PACIFIC UNIVERSITY FOREST GROVE OREGON	PUFGO	5	4	80%	1	20%	5	4	80%	1	20%	
PACIFICA GRADUATE INSTITUTE, CARPINTERIA	PGI	33	8	24%	25	76%	13	5	38%	8	62%	
PALO ALTO UNIVERSITY	PAU	59	58	98%	1	2%	55	51	93%	4	7%	
PENNSYLVANIA STATE UNIVERSITY	PSU	2	2	100%	0	0%	2	2	100%	0	0%	
PEPPERDINE UNIVERSITY - CULVER CITY	PUCC	16	13	81%	3	19%	10	9	90%	1	10%	
PEPPERDINE UNIVERSITY - MALIBU	PUM	7	6	86%	1	14%	7	3	43%	4	57%	
PHILADELPHIA COLLEGE OF OESTEOPATHIC MEDICINE	РСОМ	1	0	0%	1	100%	0	0		0		
PHILLIPS GRADUATE INSTITUTE	PHIL	2	0	0%	2	100%	0	0		0		
Ponce School of Medicine Puerto Rico	PSMP	3	1	33%	2	67%	2	1	50%	1	50%	
PROFESSIONAL SCHOOL OF PSYCHOLOGY	PSPSA	2	0	0%	2	100%	2	0	0%	2	100%	
PURDUE UNIVERSITY, WEST LAFAYETTE	PUWL	2	2	100%	0	0%	2	2	100%	0	0%	
ROSALIND FRANKLIN UNIVERSITY OF MEDICINE AND SCIENCE	RFUM	1	0	0%	1	100%	1	0	0%	1	100%	
ROSEMEAD SCHOOL OF PSYCHOLOGY, LA MIRADA	ROSEM	4	3	75%	1	25%	4	3	75%	1	25%	
ROWAN UNIVERSITY	ROWANUNI	1	1	100%	0	0%	1	1	100%	0	0%	
RUTGERS	RUTGS	1	1	100%	0	0%	1	1	100%	0	0%	





SCHOOL				APPLICANTS	5		FIRST TIMER					
SCHOOL NAME	CODE	TAKING EXAM	PASSED	PASSED PERCENT	FAILED	FAILED PERCENT	TAKING EXAM	PASSED	PASSED PERCENT	FAILED	FAILED PERCENT	
RYOKAN COLLEGE, LOS ANGELES	RYOKA	17	4	24%	13	76%	4	1	25%	3	75%	
SAN DIEGO UNIVERSITY FOR INTEGRATED STUDIES	SDUIS	2	1	50%	1	50%	0	0		0		
SAYBROOK GRADUATE SCHOOL, SAN FRANCISCO	SAYSF	8	3	38%	5	62%	4	2	50%	2	50%	
SAYBROOK UNIVERSITY	SAYU	4	1	25%	3	75%	3	0	0%	3	100%	
Sofia University	SOU	1	0	0%	1	100%	1	0	0%	1	100%	
SOUTHERN CALIFORNIA SEMINARY	SCSC	2	0	0%	2	100%	1	0	0%	1	100%	
SOUTHERN CALIFORNIA UNIVERSITY FOR PROFESSIONAL STUDIES	SCUPS	4	0	0%	4	100%	2	0	0%	2	100%	
SOUTHERN ILLINOIS UNIVERSITY	SOUIL	2	1	50%	1	50%	1	0	0%	1	100%	
SPALDING UNIVERSITY	SPAU	3	3	100%	0	0%	3	3	100%	0	0%	
SPRINGFIELD COLLEGE, MA	SCMA	1	0	0%	1	100%	0	0		0		
ST. LOUIS UNIVERSITY	SLU	3	3	100%	0	0%	3	3	100%	0	0%	
STATE UNIVERSITY OF NEW YORK AT ALBANY	SUNYA	1	1	100%	0	0%	1	1	100%	0	0%	
STATE UNIVERSITY OF NEW YORK AT BUFFALO	SUNYO	1	1	100%	0	0%	1	1	100%	0	0%	
Suffolk University	SUBM	1	1	100%	0	0%	1	1	100%	0	0%	
TEMPLE UNIVERSITY	TEMPL	1	1	100%	0	0%	1	1	100%	0	0%	
TENESSEE STATE UNIVERSITY, NASHVILLE	TNSU	1	0	0%	1	100%	0	0		0		
TEXAS TECH UNIVERSITY	TEXTU	1	0	0%	1	100%	1	0	0%	1	100%	
TRINITY COLLEGE OF GRADUATE STUDIES, ORANGE	TCGS	1	0	0%	1	100%	0	0		0		
UNION GRADUATE SCHOOL	UGSCH	1	0	0%	1	100%	0	0		0		
UNIVERSITY AT ALBANY	UAA	1	1	100%	0	0%	1	1	100%	0	0%	
UNIVERSITY OF ALABAMA, BIRMINGHAM	UAB	1	1	100%	0	0%	1	1	100%	0	0%	





SCHOOL				APPLICANT	5		FIRST TIMER					
SCHOOL NAME	CODE	TAKING EXAM	PASSED	PASSED PERCENT	FAILED	FAILED PERCENT	TAKING EXAM	PASSED	PASSED PERCENT	FAILED	FAILED PERCENT	
UNIVERSITY OF ARIZONA, TUCSON	UARIZ	3	3	100%	0	0%	3	3	100%	0	0%	
UNIVERSITY OF CALIFORNIA, BERKELEY	UCBER	5	5	100%	0	0%	5	5	100%	0	0%	
UNIVERSITY OF CALIFORNIA, LOS ANGELES	UCLA	10	10	100%	0	0%	10	10	100%	0	0%	
UNIVERSITY OF CALIFORNIA, RIVERSIDE	UCRIV	2	2	100%	0	0%	2	2	100%	0	0%	
UNIVERSITY OF CALIFORNIA, SAN DIEGO	UCSD	8	8	100%	0	0%	8	8	100%	0	0%	
UNIVERSITY OF CALIFORNIA, SANTA BARBARA	UCSB	6	5	83%	1	17%	6	4	67%	2	33%	
UNIVERSITY OF COLORADO	UCOLO	3	3	100%	0	0%	3	3	100%	0	0%	
UNIVERSITY OF CONNECTICUT	UCONN	1	1	100%	0	0%	1	1	100%	0	0%	
UNIVERSITY OF DENVER	UDENV	4	4	100%	0	0%	4	4	100%	0	0%	
University of Florida	UNOF	3	3	100%	0	0%	3	3	100%	0	0%	
UNIVERSITY OF FLORIDA, GAINESVILLE	UOFFG	1	1	100%	0	0%	1	0	0%	1	100%	
UNIVERSITY OF HARTFORD	UHART	2	2	100%	0	0%	2	2	100%	0	0%	
UNIVERSITY OF ILLINOIS, URBANA-CHAMPAIGN	UIUC	2	1	50%	1	50%	2	1	50%	1	50%	
UNIVERSITY OF IOWA	UIOWA	1	1	100%	0	0%	1	1	100%	0	0%	
UNIVERSITY OF KANSAS	UKANS	2	2	100%	0	0%	2	2	100%	0	0%	
UNIVERSITY OF LA VERNE, LA VERNE	ULA	14	6	43%	8	57%	9	6	67%	3	33%	
UNIVERSITY OF MARYLAND, BALTIMORE MD	UOMB	1	1	100%	0	0%	1	1	100%	0	0%	
UNIVERSITY OF MARYLAND, COLLEGE PARK	UMARY	1	1	100%	0	0%	1	1	100%	0	0%	
UNIVERSITY OF MASSACHUSETTS, BOSTON	UMBOS	3	3	100%	0	0%	3	3	100%	0	0%	
UNIVERSITY OF MEMPHIS, TN	UOMT	2	2	100%	0	0%	2	2	100%	0	0%	



SCHOOL				APPLICANT	S		FIRST TIMER					
SCHOOL NAME	CODE	TAKING EXAM	PASSED	PASSED PERCENT	FAILED	FAILED PERCENT	TAKING EXAM	PASSED	PASSED PERCENT	FAILED	FAILED PERCENT	
UNIVERSITY OF MICHIGAN	UMICH	1	1	100%	0	0%	1	1	100%	0	0%	
UNIVERSITY OF MINNESOTA - MINNEAPOLIS	UNINM	2	2	100%	0	0%	2	2	100%	0	0%	
UNIVERSITY OF MISSOURI, COLUMBIA	UMISC	1	1	100%	0	0%	1	1	100%	0	0%	
UNIVERSITY OF MONTANA, MISSOULA	UNIM	1	1	100%	0	0%	1	1	100%	0	0%	
UNIVERSITY OF NEBRASKA, LINCOLN	UONL	1	1	100%	0	0%	1	0	0%	1	100%	
UNIVERSITY OF NEVADA - LAS VEGAS	UNLV	2	2	100%	0	0%	2	2	100%	0	0%	
UNIVERSITY OF NORTH CAROLINA, CHAPEL HILL	UNCCH	2	2	100%	0	0%	2	2	100%	0	0%	
UNIVERSITY OF NORTH DAKOTA, GRAND FORKS	UNDGR	1	1	100%	0	0%	1	1	100%	0	0%	
UNIVERSITY OF NORTH TEXAS, DENTON	UNTX	1	1	100%	0	0%	1	1	100%	0	0%	
University of Oregon	UOO	2	1	50%	1	50%	1	0	0%	1	100%	
UNIVERSITY OF PITTSBURGH	UPITT	1	1	100%	0	0%	1	1	100%	0	0%	
UNIVERSITY OF RHODE ISLAND, KINGSTON	URI	3	3	100%	0	0%	3	3	100%	0	0%	
UNIVERSITY OF SAN FRANCISCO, SAN FRANCISCO	USF	14	10	71%	4	29%	10	7	70%	3	30%	
UNIVERSITY OF SASKATCHEWAN, SASKATOON	USASK	1	1	100%	0	0%	1	1	100%	0	0%	
UNIVERSITY OF SOUTHERN CALIFORNIA, LOS ANGELES	USC	5	5	100%	0	0%	5	5	100%	0	0%	
UNIVERSITY OF SOUTHERN MISSISSIPPI	UOSM	1	1	100%	0	0%	1	1	100%	0	0%	
UNIVERSITY OF TEXAS, AUSTIN	UTXA	2	2	100%	0	0%	2	2	100%	0	0%	
UNIVERSITY OF THE PACIFIC, STOCKTON	UOP	1	0	0%	1	100%	0	0		0		



SCHOOL				APPLICANTS	5		FIRST TIMER				
SCHOOL NAME	CODE	TAKING EXAM	PASSED	PASSED PERCENT	FAILED	FAILED PERCENT	TAKING EXAM	PASSED	PASSED PERCENT	FAILED	FAILED PERCENT
UNIVERSITY OF TULSA	UOFTU	3	3	100%	0	0%	3	3	100%	0	0%
UNIVERSITY OF UTAH	UUTAH	1	1	100%	0	0%	1	1	100%	0	0%
UNIVERSITY OF VERMONT	UVERM	1	1	100%	0	0%	1	1	100%	0	0%
UNIVERSITY OF WASHINGTON	UWASH	2	2	100%	0	0%	2	2	100%	0	0%
UNIVERSITY OF WISCONSIN - MADISON	UWMAD	2	2	100%	0	0%	1	1	100%	0	0%
UNIVERSITY OF WYOMING, LARAMIE	UOW	1	1	100%	0	0%	1	1	100%	0	0%
VIRIGINA POLYTECHNIC INSTITUTE	VPI	1	1	100%	0	0%	1	1	100%	0	0%
WALDEN UNIVERSITY	WALDU	24	5	21%	19	79%	9	3	33%	6	67%
WASHINGTON STATE UNIVERSITY	WASH	1	1	100%	0	0%	1	1	100%	0	0%
WASHINGTON UNIVERSITY IN ST. LOUIS	WUST	1	1	100%	0	0%	1	0	0%	1	100%
WESTERN MICHIGAN UNIVERSITY	WMU	2	1	50%	1	50%	2	1	50%	1	50%
WHEATON COLLEGE, ILLINOIS	WCIL	1	0	0%	1	100%	0	0		0	
WIDENER UNIVERSITY	WIDEN	1	1	100%	0	0%	1	1	100%	0	0%
William James College, MA	WJC	8	6	75%	2	25%	7	4	57%	3	43%
WRIGHT INSTITUTE, BERKELEY	WIBER	54	42	78%	12	22%	44	33	75%	11	25%
WRIGHT STATE UNIVERSITY, DAYTON, OH	WSU	1	1	100%	0	0%	1	1	100%	0	0%
YESHIVA UNIVERSITY - BRONX, NY	YESHI	3	3	100%	0	0%	3	3	100%	0	0%
YORK UNIVERSITY, ONTARIO	YORK	1	1	100%	0	0%	1	1	100%	0	0%
	EPPP TO	TAL: 1,´	193 6	50 549	% 54	3 46%	5 737	460	62%	277	38%
	PSY TO	TAL: 1,6	570 1,0)84 659	% 61	4 37%	5 1,219) 1,075	88%	449	37%
GRAND TOTA	AL FOR REPO	ORT: 1,6	570 1,0)84 65 %	% 61	4 37%	5 1,219) 1,075	88%	449	37%